



# OKLAHOMA HORSE RACING COMMISSION AUDIT REPORT OF GAMING OPERATIONS WILL ROGERS DOWNS AND REMINGTON PARK

**Contract** Audit

November 2021



State Auditor & Inspector

OKLAHOMA HORSE RACING COMMISSION AUDIT REPORT OF GAMING OPERATIONS WILL ROGERS DOWNS AND REMINGTON PARK NOVEMBER 2021

This publication, issued by the Oklahoma State Auditor and Inspector's Office as authorized by 74 O.S. § 212, has not been printed, but is available on the agency's website (www.sai.ok.gov) and in the Oklahoma Department of Libraries Publications Clearinghouse Digital Collection (http://digitalprairie.ok.gov/cdm/search/collection/audits/) pursuant to 65 O.S. § 3-114.



Cindy Byrd, CPA | State Auditor & Inspector 2300 N. Lincoln Blvd., Room 123, Oklahoma City, OK 73105 | 405.521.3495 | www.sai.ok.gov

December 13, 2021

### TO THE MEMBERS OF THE OKLAHOMA HORSE RACING COMMISSION

Transmitted herewith is the Audit Report of Gaming Operations for Will Rogers Downs and Remington Park for the month of November 2021. The report is the result of our monitoring and data accumulation in accordance with the State Auditor and Inspector's contract with the Oklahoma Horse Racing Commission (OHRC) and Title 3A of the Oklahoma Statutes for Gaming.

The goal of the State Auditor and Inspector is to promote accountability and fiscal integrity in state and local government. Maintaining our independence as we provide this service to the taxpayers of Oklahoma is of utmost importance.

We wish to take this opportunity to express our appreciation for the assistance and cooperation extended to our Office during our engagement.

Sincerely,

CINDY BYRD, CPA OKLAHOMA STATE AUDITOR & INSPECTOR



## TABLE OF CONTENTS

## PAGE

STATE AUDITOR AND INSPECTOR LETTER	4
TOTAL GAMING REVENUE	5
COMPARISON OF PRIOR MONTH AND PRIOR YEAR	6
YEAR TO DATE GAMING TOTALS	7
WILL ROGERS DOWNS REVENUE	8
REMINGTON PARK REVENUE	9
PRIOR TWELVE MONTH GRAPH	10



#### TO THE MEMBERS OF THE OKLAHOMA HORSE RACING COMMISSION

We performed an audit in accordance with the OHRC Gaming Contract and Title 3A of the Oklahoma Statutes for Gaming. The information presented in this report is derived from gaming data obtained from the gaming vendors and licensees located at Will Rogers Downs and Remington Park for the month of November 2021.

Because our procedures do not constitute an audit conducted in accordance with generally accepted auditing standards, we do not express such an opinion on the information. This report relates only to this information and does not extend to any financial statements of the racetracks or racinos.

In planning and performing these procedures, we considered the internal control structure of the gaming departments; however, our procedures were substantially less in scope than the procedures we would have applied if we had been engaged to express an opinion on the internal controls. Accordingly, we do not express an opinion on their internal control structure.

Sincerely,

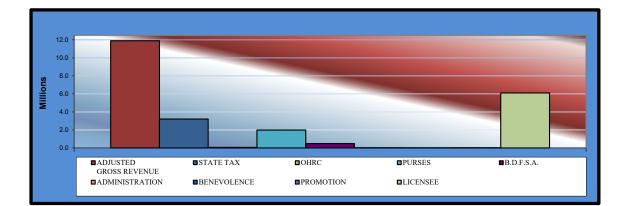
CINDY BYRD, CPA OKLAHOMA STATE AUDITOR & INSPECTOR

December 13, 2021



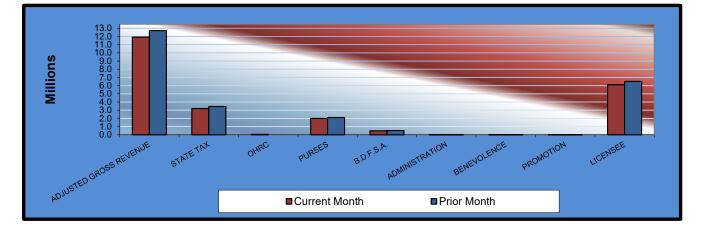
# Gaming at Oklahoma Horse Racing Tracks Will Rogers Downs and Remington Park Total Gaming Revenue November 2021

		WILL ROGERS		
	<u>TOTAL</u>	DOWNS	PARK	
Gaming Days This Month	60	30	30	
Adjusted Gross Revenue	<u>\$11,909,867.79</u>	<u>\$1,849,824.43</u>	<u>\$10,060,043.36</u>	
State Tax				
General Revenue Fund	384,359.45	22,197.89	362,161.56	
Education Reform	2,818,635.99	162,784.54	2,655,851.45	
Oklahoma Horse Racing Commission	59,549.34	9,249.12	50,300.22	
Purse Fund				
Purses				
Thoroughbred	1,039,100.98	239,390.41	799,710.57	
Quarterhorse	849,496.93	219,166.05	630,330.88	
Paint & Appaloosa	101,342.56	24,351.79	76,990.77	
Breeding Development Fund				
Special Account				
Thoroughbred	197,774.93	28,891.95	168,882.98	
Quarterhorse	263,691.39	22,288.07	241,403.32	
Paint & Appaloosa	22,345.04	2,476.45	19,868.59	
<u>Administration</u>				
Thoroughbred	12,685.90	2,751.61	9,934.29	
Quarterhorse	11,417.31	2,476.45	8,940.86	
Paint & Appaloosa	1,268.59	275.16	993.43	
Benevolence				
Thoroughbred	6,342.96	1,375.81	4,967.15	
Quarterhorse	5,708.66	1,238.23	4,470.43	
Paint & Appaloosa	634.29	137.58	496.71	
Promotions				
Thoroughbred	12,685.90	2,751.61	9,934.29	
Quarterhorse	11,417.31	2,476.45	8,940.86	
Paint & Appaloosa	1,268.59	275.16	993.43	
Licensee	\$6,110,141.67	\$1,105,270.10	\$5,004,871.57	



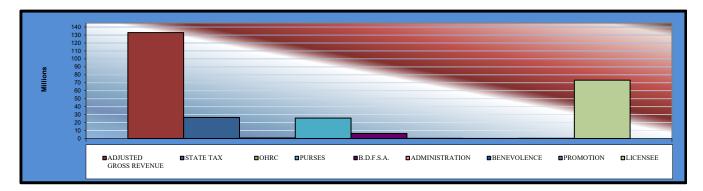
# Gaming at Oklahoma Horse Racing Tracks Will Rogers Downs and Remington Park Comparison of Prior Month and Prior Year November 2021

Gaming Days	<u>TOTAL</u> 60	PRIOR <u>MONTH</u> 62	% <u>CHANGE</u> -3.23%	November <u>2020</u> 60	% <u>CHANGE</u> 0.00%
Carning Days	00	02	0.2070	00	0.0070
Adjusted Gross Revenue	\$11,909,867.79	\$12,713,098.61	-6.32%	\$9,254,446.13	28.69%
State Tax					
General Revenue Fund	384,359.45	414,835.35	-7.35%	301,308.12	27.56%
Education Reform	2,818,635.99	3,042,125.93	-7.35%	2,209,592.87	27.56%
Oklahoma Horse Racing					
Commission	59,549.34	63,565.48	-6.32%	46,272.22	28.69%
Purse Fund					
Purses					
Thoroughbred	1,039,100.98	1,099,708.95	-5.51%	817,577.38	27.10%
Quarterhorse	849,496.93	896,197.34	-5.21%	653,940.30	29.90%
Paint & Appaloosa	101,342.56	107,131.62	-5.40%	78,139.76	29.69%
Breeding Development Fund					
Special Account					
Thoroughbred	197,774.93	211,335.11	-6.42%	138,151.51	43.16%
Quarterhorse	263,691.39	283,742.30	-7.07%	206,215.71	27.87%
Paint & Appaloosa	22,345.04	23,972.77	-6.79%	17,433.12	28.18%
Administration					
Thoroughbred	12,685.90	13,446.60	-5.66%	9,802.35	29.42%
Quarterhorse	11,417.31	12,101.95	-5.66%	8,822.11	29.42%
Paint & Appaloosa	1,268.59	1,344.67	-5.66%	980.24	29.42%
Benevolence					
Thoroughbred	6,342.96	6,723.31	-5.66%	4,901.18	29.42%
Quarterhorse	5,708.66	6,050.97	-5.66%	4,411.06	29.42%
Paint & Appaloosa	634.29	672.33	-5.66%	490.12	29.42%
Promotions					
Thoroughbred	12,685.90	13,446.60	-5.66%	9,802.35	29.42%
Quarterhorse	11,417.31	12,101.95	-5.66%	8,822.11	29.42%
Paint & Appaloosa	1,268.59	1,344.67	-5.66%	980.24	29.42%
Licensee	\$6,110,141.67	\$6,503,250.71	-6.04%	\$4,736,803.38	28.99%



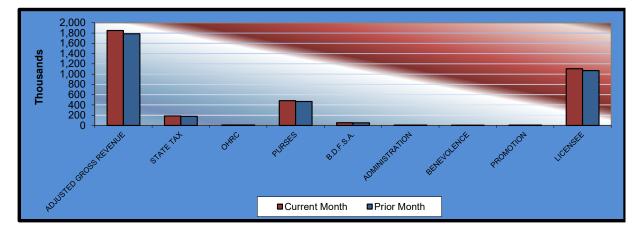
## Gaming at Oklahoma Horse Racing Tracks Will Rogers Downs and Remington Park Year to Date Gaming Totals Comparison November 2021

	WILL ROGERS	REMINGTON	2021	2020	%
	DOWNS	PARK	TOTAL	TOTAL	CHANGE
Gaming Days This Year	331	334	665	532	25.00%
Adjusted Gross Revenue	<u>\$20,328,559.28</u>	<u>\$112,785,106.20</u>	<u>\$133,113,665.48</u>	<u>\$92,313,952.34</u>	44.20%
State Tax					
General Revenue Fund	243,942.68	2,920,263.83	3,164,206.51	1,882,279.97	68.10%
Education Reform	1,788,913.21	21,415,268.02	23,204,181.23	13,803,386.39	68.10%
Oklahoma Horse Racing Commission	101,642.78	563,925.52	665,568.30	461,569.73	44.20%
Purse Fund					
Purses					
Thoroughbred	2,413,269.74	11,114,964.25	13,528,233.99	9,869,147.73	37.08%
Quarterhorse	2,209,390.00	8,653,012.27	10,862,402.27	7,871,387.90	38.00%
Paint & Appaloosa	245,487.71	1,056,908.51	1,302,396.22	947,240.62	37.49%
Breeding Development Fund					
Special Account					
Thoroughbred	291,256.68	2,181,626.74	2,472,883.42	1,824,156.47	35.56%
Quarterhorse	224,683.72	3,313,919.64	3,538,603.36	2,652,586.05	33.40%
Paint & Appaloosa	24,964.87	272,750.58	297,715.45	222,089.81	34.05%
Administration					
Thoroughbred	27,738.72	136,375.30	164,114.02	119,931.34	36.84%
Quarterhorse	24,964.87	122,737.76	147,702.63	107,938.22	36.84%
Paint & Appaloosa	2,773.90	13,637.53	16,411.43	11,993.16	36.84%
Benevolence					
Thoroughbred	13,869.38	68,187.66	82,057.04	59,965.69	36.84%
Quarterhorse	12,482.43	61,368.89	73,851.32	53,969.06	36.84%
Paint & Appaloosa	1,386.93	6,818.76	8,205.69	5,996.54	36.84%
Promotions					
Thoroughbred	27,738.72	136,375.30	164,114.02	119,931.34	36.84%
Quarterhorse	24,964.87	122,737.76	147,702.63	107,938.22	36.84%
Paint & Appaloosa	2,773.90	13,637.53	16,411.43	11,993.16	36.84%
Licensee	\$12,646,314.17	\$60,610,590.35	\$73,256,904.52	\$52,180,450.94	40.39%



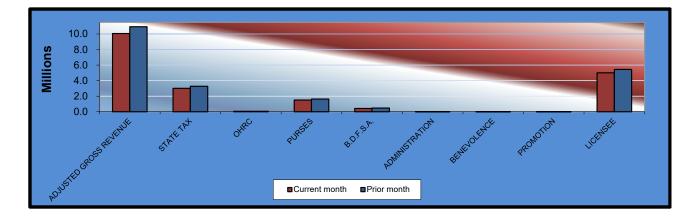
# Gaming at Oklahoma Horse Racing Tracks Will Rogers Downs and Remington Park Will Rogers Downs Revenue November 2021

<u>Will Rogers Downs</u> Gaming Days	CURRENT MONTH 30	PRIOR MONTH 31	% <u>CHANGE</u> -3.23%	November <u>2020</u> 30	% <u>CHANGE</u> 0.00%
Adjusted Gross Revenue	\$1,849,824.43	\$1,784,841.49	3.64%	\$1,327,164.23	39.38%
State Tax					
General Revenue Fund	22,197.89	21,418.09	3.64%	15,925.97	39.38%
Education Reform	162,784.54	157,066.05	3.64%	116,790.45	39.38%
Oklahoma Horse Racing					
Commission	9,249.12	8,924.20	3.64%	6,635.82	39.38%
Purse Fund					
Purses					
Thoroughbred	239,390.41	230,980.81	3.64%	171,751.63	39.38%
Quarterhorse	219,166.05	211,466.90	3.64%	157,241.59	39.38%
Paint & Appaloosa	24,351.79	23,496.31	3.64%	17,471.28	39.38%
Breeding Development Fund					
Special Account					
Thoroughbred	28,891.95	27,876.99	3.64%	20,728.65	39.38%
Quarterhorse	22,288.07	21,505.11	3.64%	15,990.67	39.38%
Paint & Appaloosa	2,476.45	2,389.46	3.64%	1,776.74	39.38%
Administration					
Thoroughbred	2,751.61	2,654.95	3.64%	1,974.16	39.38%
Quarterhorse	2,476.45	2,389.46	3.64%	1,776.74	39.38%
Paint & Appaloosa	275.16	265.50	3.64%	197.42	39.38%
<u>Benevolence</u>					
Thoroughbred	1,375.81	1,327.48	3.64%	987.08	39.38%
Quarterhorse	1,238.23	1,194.73	3.64%	888.37	39.38%
Paint & Appaloosa	137.58	132.75	3.64%	98.71	39.38%
Promotions					
Thoroughbred	2,751.61	2,654.95	3.64%	1,974.16	39.38%
Quarterhorse	2,476.45	2,389.46	3.64%	1,776.74	39.38%
Paint & Appaloosa	275.16	265.50	3.64%	197.42	39.38%
Licensee	\$1,105,270.10	\$1,066,442.79	3.64%	\$792,980.63	39.38%

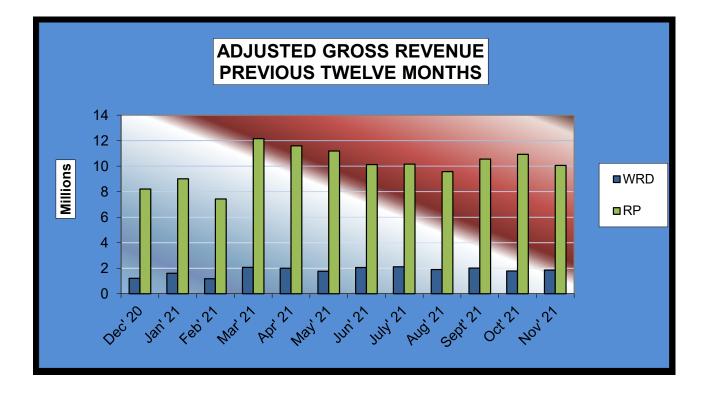


## Gaming at Oklahoma Horse Racing Tracks Will Rogers Downs and Remington Park Remington Park Revenue November 2021

<u>Remington Park</u> Gaming Days	CURRENT MONTH 30	PRIOR <u>MONTH</u> 31	% <u>CHANGE</u> -3.23%	November <u>2020</u> 30	% <u>CHANGE</u> 0.00%
Adjusted Gross Revenue	\$10,060,043.36	\$10,928,257.12	-7.94%	\$7,927,281.90	26.90%
State Tax					
General Revenue Fund	362,161.56	393,417.26	-7.94%	285,382.15	26.90%
Education Reform	2,655,851.45	2,885,059.88	-7.94%	2,092,802.42	26.90%
Oklahoma Horse Racing					
Commission	50,300.22	54,641.28	-7.94%	39,636.40	26.90%
Purse Fund					
Purses					
Thoroughbred	799,710.57	868,728.14	-7.94%	645,825.75	23.83%
Quarterhorse	630,330.88	684,730.44	-7.94%	496,698.71	26.90%
Paint & Appaloosa	76,990.77	83,635.31	-7.94%	60,668.48	26.90%
Breeding Development Fund	10,000.11	00,000.01	1.0470	00,000.40	20.0070
Special Account					
Thoroughbred	168,882.98	183,458.12	-7.94%	117,422.86	43.82%
Quarterhorse	241,403.32	262,237.19	-7.94%	190,225.04	26.90%
Paint & Appaloosa	19,868.59	21,583.31	-7.94%	15,656.38	26.90%
Administration	10,000.00	21,000.01	1.0470	10,000.00	20.0070
Thoroughbred	9,934.29	10,791.65	-7.94%	7,828.19	26.90%
Quarterhorse	8,940.86	9,712.49	-7.94%	7,045.37	26.90%
Paint & Appaloosa	993.43	1,079.17	-7.94%	782.82	26.90%
Benevolence		.,			
Thoroughbred	4,967.15	5,395.83	-7.94%	3,914.10	26.90%
Quarterhorse	4,470.43	4,856.24	-7.94%	3,522.69	26.90%
Paint & Appaloosa	496.71	539.58	-7.95%	391.41	26.90%
Promotions					
Thoroughbred	9,934.29	10,791.65	-7.94%	7,828.19	26.90%
Quarterhorse	8,940.86	9,712.49	-7.94%	7,045.37	26.90%
Paint & Appaloosa	993.43	1,079.17	-7.94%	782.82	26.90%
Licensee	\$5,004,871.57	\$5,436,807.92	-7.94%	\$3,943,822.75	26.90%



Gaming at Oklahoma Horse Racing Tracks Will Rogers Downs and Remington Park Prior Twelve Month Graph November 2021







Cindy Byrd, CPA | State Auditor & Inspector 2300 N. Lincoln Blvd., Room 123, Oklahoma City, OK 73105 | 405.521.3495 | www.sai.ok.gov